

# MegaDrive® UnderCanopy

Commercial Under-Canopy Lighting for Greenhouses and Indoor Grow Operations



#### Features:

Increases yield by up to 30% with higher percentage of "A" buds

Remote power supply runs up to 80 lights from a single power drop

Waterproof for easy cleaning and resistance to high humidity

Designed for greenhouses and large-scale commercial operations



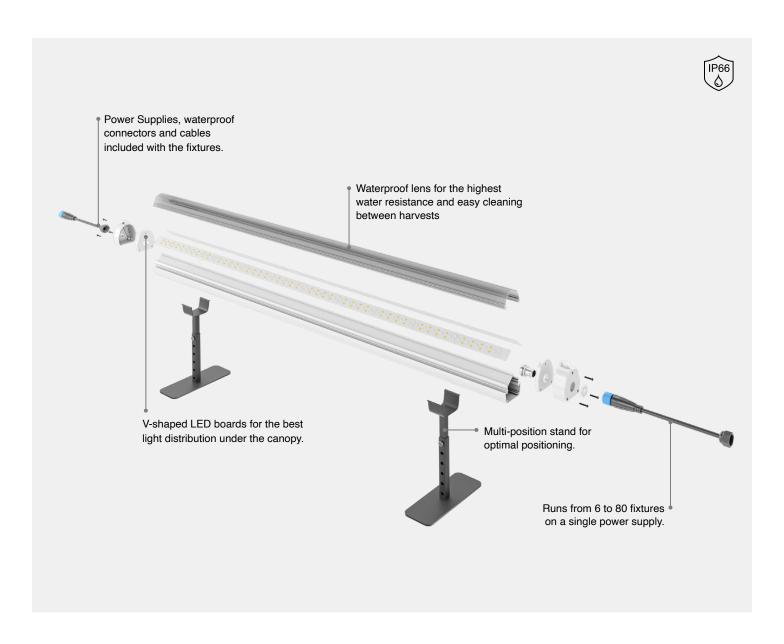


© Copyright 2024 California LightWorks | 7949 Deering Ave. Canoga Park, CA 91304 USA



## MegaDrive® UnderCanopy

Advanced Lighting Technology That Powers Bigger Yields, Higher Quality, and Reduces Labor.





LEDs are placed under the plants shining up to add additional light lower in the canopy.



Boosts yields by up to 30% and enhances the proportion of high-quality "A" buds deeper in the canopy, maximizing returns.



Reduced the need to trim leaves from the bottom of the plants – saving labor.







MegaDrive is a turnkey LED system that includes LED fixtures, power supplies, cables, and connectors - Custom-designed to perfectly suit your application needs.

- No electronics in the fixtures driver can be located outside the grow space
- Only one power drop for as many as 80 fixtures.
- Reduces installation by up to 80% can be installed by unskilled labor.
- Reduces heat in the grow space Increases driver reliability






Remote power supply runs up to 80 lights from a single power drop

#### Size Options:

3.0 KW Up to 24 Fixtures 1.2 KW Up to 10 Fixtures





## **Greenhouse Applications**

- Perfect for long bench runs up to 160 feet.
- Increases overall yield by up to 30%.
- Increases "A" bud percentage and reduces the need for de-leafing.
- Works on benches up to 6 feet wide.





### **Indoor and Multi-Level Applications**

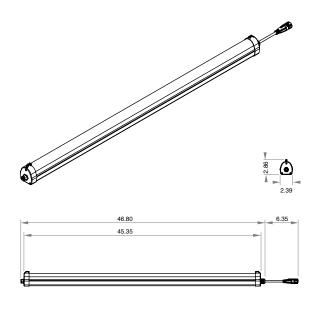
- No power drops or drivers on the shelves.
- Less heat and risk of water damage.
- Simple installation and relocation.
- Easy cleaning with waterproof lenses



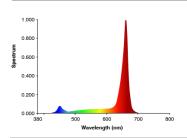
## CALIFORNIA LIGHTWORKS

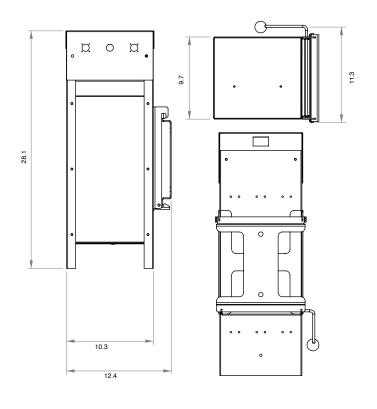
#### **MEGADRIVE® UNDERCANOPY MDUC-120**





Model	MDUC-120	
Input Voltage	<11V	
Nominal Wattage	120W	
Operating Temp	0-40°C (32-107°F)	
Dimensions	52" x 2.4" x 2.8"	
Weight	2.9 LBS	
LED Lifetime Rating (L90)	>100,000 Hrs.	
Warranty	5 Years	
Thermal Management	Passive	
Dimming	0-100%	
Spectrum Control	Fixed	
Light Output (PPF)	387 μmoles/s	
Efficacy	3.2 μmoles/j	
Heat Output	409 BTU	
Safety Compliance	UL 8750, CAN/CSA-C22.2 No. 250.13	





Model	MDP 3KW	MDP 10KW
Total Wattage	120-277V	208-480V
Maximum Current	48 A	
Chainable # of Fixtures	24	80
Power Factor	0.95	
Frequency	50-60 Hz	
Operating Temp	0-40°C (32-107°F)	
Dimensions	27" X 9.5" X 4.5" 32" X 10" X 10.5"	
Weight	29.5 LBS	62-72 LBS
Warranty	5 Years	
Thermal Management	Active	
Heat Output	511 BTU	1705BTU
Spectrum Control	2 Channel 0-100% - Dim to Off	
Data Connection	0-10V	
Service Life	50,000 Hours	
Safety Compliance	UL/CUL/CE	



(800) 575-3475 | +1 (747) 444-3380 info@CaliforniaLightworks.com





