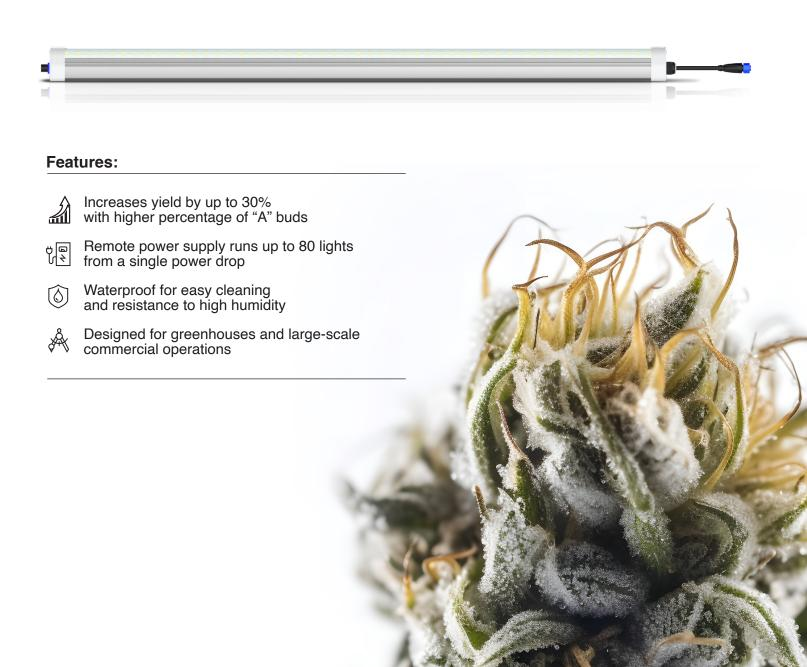


MegaDrive[®] UnderCanopy

Commercial Under-Canopy Lighting for Greenhouses and Indoor Grows

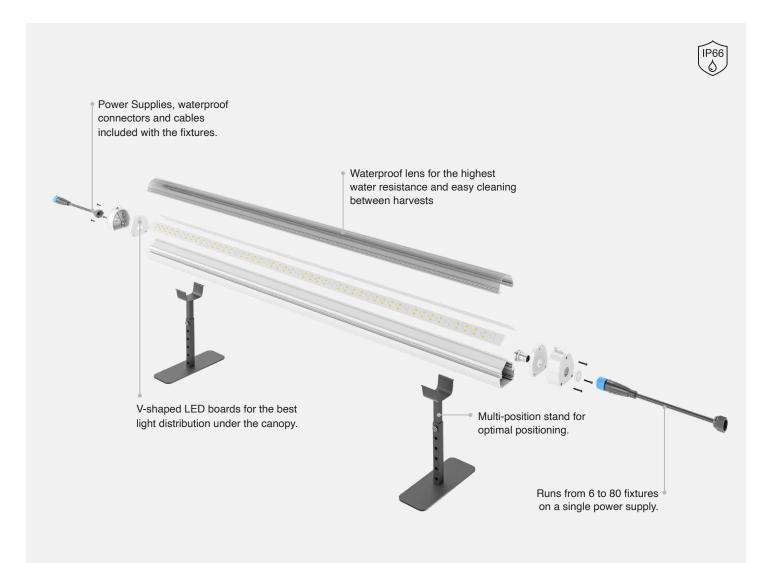






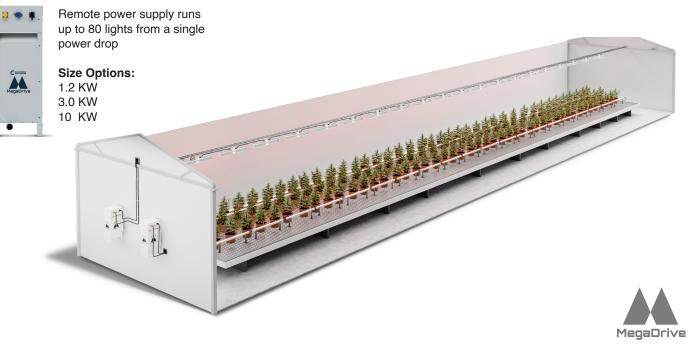
MegaDrive® UnderCanopy

Advanced Lighting Technology That Powers Bigger Yields, Higher Quality, and Reduces Labor.



MegaDrive is a turnkey LED system that includes LED fixtures, power supplies, cables, and connectors, custom-designed to perfectly suit your application needs.

- No electronics in the fixtures driver can be located outside the grow space
- Only one power drop for as many as 80 fixtures.
- Reduces installation by up to 80% can be installed by unskilled labor.
- · Reduces heat in the grow space Increases driver reliability







LEDs are placed under the plants shining up to add additional light lower in the canopy.

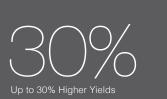
Boosts yields by up to 30% and enhances the proportion of high-quality "A" buds deeper in

Cy2

Reduced the need to trim leaves from the bottom of the plants – saving labor.

the canopy, maximizing returns.















Greenhouse Applications

- Perfect for long bench runs up to 160 feet.
- Increases overall yield by up to 30%.
- Increases "A" bud percentage and reduces the need for de-leafing.
- Works on benches up to 6 feet wide.

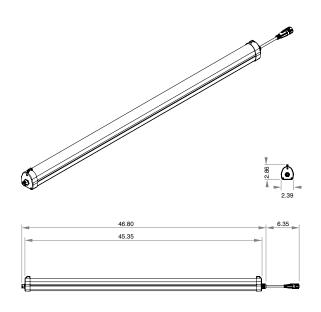
Indoor and Multi-Level Applications

- No power drops or drivers on the shelves.
- Less heat and risk of water damage.
- Simple installation and relocation.
- Easy cleaning with waterproof lenses

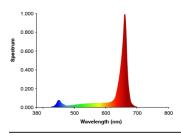




MEGADRIVE® UNDERCANOPY MDUC-120



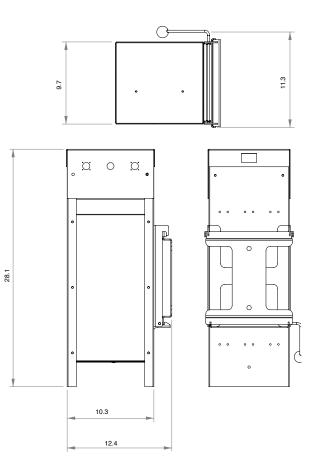
MDUC-120	Specifications
Input Voltage	<11V
Nominal Wattage	120W
Operating Temp	0-40°C (32-107°F)
Dimensions	52" x 2.4" x 2.8"
Weight	2.9 LBS
LED Lifetime Rating (L90)	>100,000 Hrs.
Warranty	5 Years
Thermal Management	Passive
Dimming	0-100%
Spectrum Control	Fixed
Light Output (PPF)	350 μmoles/s
Efficacy	2.6 µmoles/j
Heat Output	409 BTU
Safety Compliance	UL 8750, CAN/CSA-C22.2 No. 250.13





(800) 575-3475 | +1 (747) 444-3380 info@californialightworks.com

MEGADRIVE® POWER DRIVE



MDP 10KW	Specifications
Total Wattage	6-10 kW
Maximum Current	48 A
Chainable # of Fixtures	6-27
Power Factor	0.95
Frequency	50-60 Hz
Operating Temp	10.2"
Dimensions	0-40°C (32-107°F)
Weight	28.1" x 10.260" x 9.720"
Warranty	62 lbs
Thermal Management	5 Years
Data Connection	Active
Spectrum Control	Bluetooth Mesh, 0-10V, RS-232
Service Life	2 Channel 0-100%
Safety Compliance	ULc, ULE 51964U8:L 8750C, AN/CSA-C22 No. 2.2 50.1C3, E



Contact Us for a Free Consultation Explore how MegaDrive® can elevate your grow operation. Reach out to California LightWorks for more information.